



# RESPONDING TO OIL SPILLS IN CANADIAN WATERS

**SUMMARY PRESENTATION** 

clearseas.org



# THREE PILLARS OF OIL SPILL RESPONSE

The number of marine oil spills and amount of oil spilled worldwide has decreased over the years due to improved safety measures.

Canada has established three pillars of defence to protect the marine environment from the risk of spills:



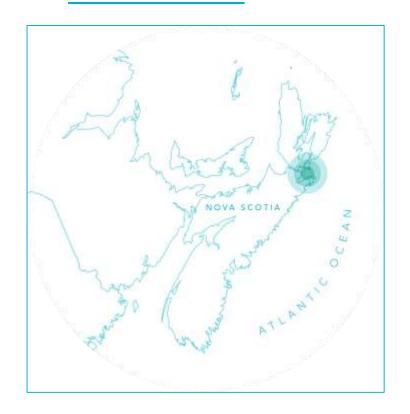
- Mandatory double hulls
- Escort tugs
- Inspections
- Local marine pilots
- Aerial monitoring activities

- Coastal risk assessments
- Regional, local response plans
- Agreements with response organizations
- Equipment caches
- On-water exercises

- Polluter
- Response organizations
- Canadian Coast Guard
- Incident Command System
- Polluter Pays Principle



# OIL SPILLS IN CANADA





# BRITISH COLUMBIA

#### 1970: SS Arrow

- Canada's largest oil spill
- Caused by ship grounding
- 10 million litres of fuel oil spilled

#### 1988: Nestucca

- Largest oil spill on Canada's Pacific Coast
- Caused by ship collision
- 874,430 litres of fuel oil spilled

#### 2016: Nathan E. Stewart

- Most recent spill of note
- Caused by ship grounding
- 110,000 litres of diesel fuel spilled



# WHO RESPONDS TO AN OIL SPILL?

Canada's oil spill response system is a public-private partnership that relies on relationships among key partners:



**The Polluter** 



Canadian Coast Guard



Response Organizations

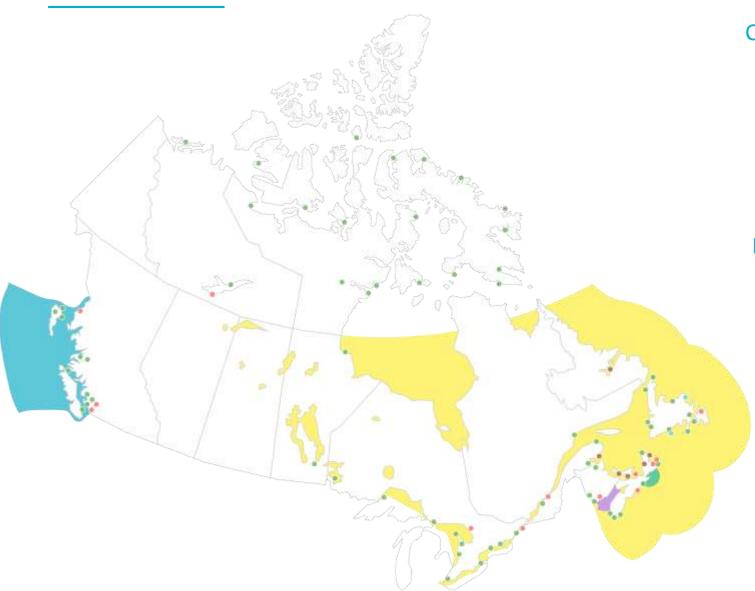




Indigenous, Coastal Communities & the Public



# CANADA'S OIL SPILL RESPONSE ASSETS



#### Canadian Coast Guard

- Staffed facilities (ship)
- Staffed facilities (shore)
- Unstaffed caches
- Unstaffed caches (seasonal)

#### Response Organizations

- Western Canada Marine Response Corporation
- Eastern Canada Response Corporation
- Atlantic Environmental Response Team
- Point Tupper Marine Services



# RESPONSE ORGANIZATION PROFILES

#### Western Canada Response Corporation



- Covers Western Canada's coastline
- 55 response vessels
- 7 response bases
- 11 equipment caches

Eastern Canada Response Corporation



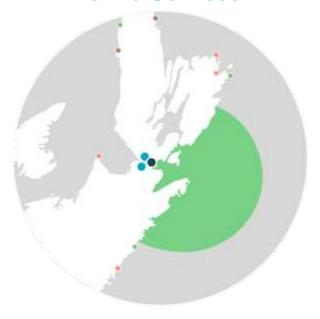
- Covers all navigable waters east of the Rocky Mountains
- 88 response vessels
- 6 response bases
- 3 equipment caches

# Atlantic Environmental Response Team



- Covers the Bay of Fundy region
- 30 response vessels
- 5 response bases
- 3 equipment caches

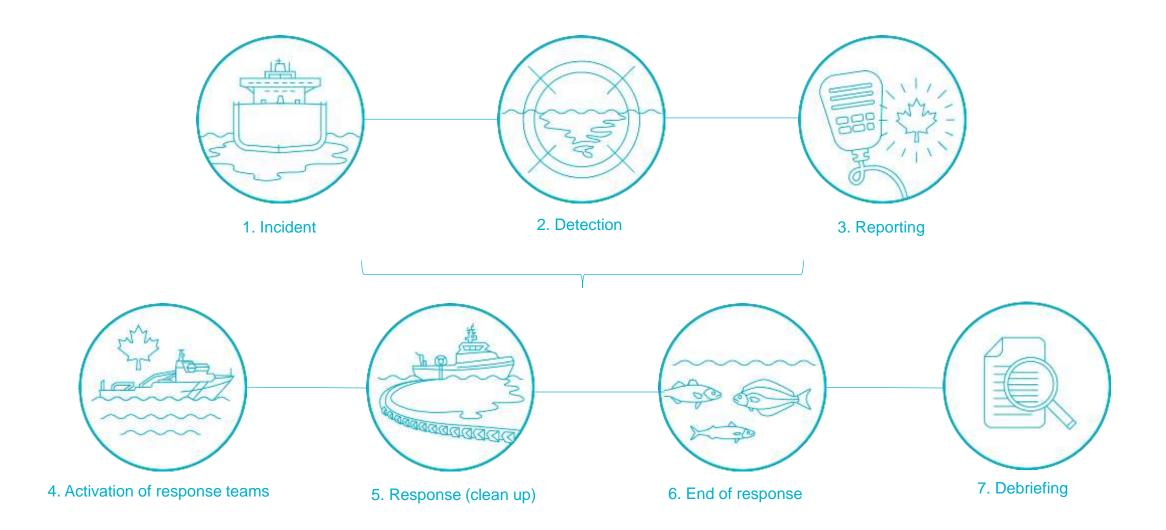
# Point Tupper Marine Services



- Covers waters around Point Tupper, Nova Scotia
- 12 response vessels
- 1 response base
- 2 equipment caches



# WHAT HAPPENS WHEN A SPILL OCCURS?






# STAGE 1: EVALUATION

Situational information collected pre-spill along with information about the spill is used to determine the best response strategies and clean-up methods to use.

#### This information includes:

- Location of the spill
- Proximity to sensitive areas, habitats and wildlife
- Type and amount of oil spilled
- Type of water and shoreline
- Sea conditions
- Currents and tides
- Air and water temperature
- Presence of ice, rain or snow





# STAGE 2: CLEAN UP

To prevent the oil from spreading, the slick is first contained with floating barricades and is then recovered from the water.

Clean-up methods used in Canadian waters include:

# Mechanical recovery Natural recovery PREVAILING WIND ENULSPICATION DISSOLUTION PREVAILING CURRENT DISPERSION OIL AEDIMENT INTERACTION



# ALTERNATIVE CLEAN-UP METHODS

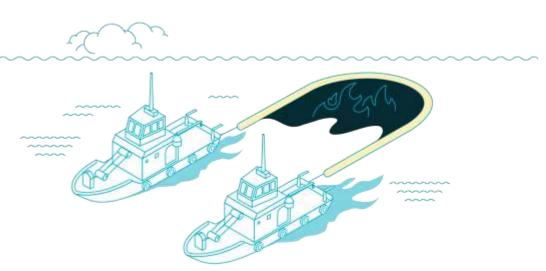
Alternative clean-up methods used internationally are currently under study in Canada.

These methods include:

#### Chemical oil dispersants



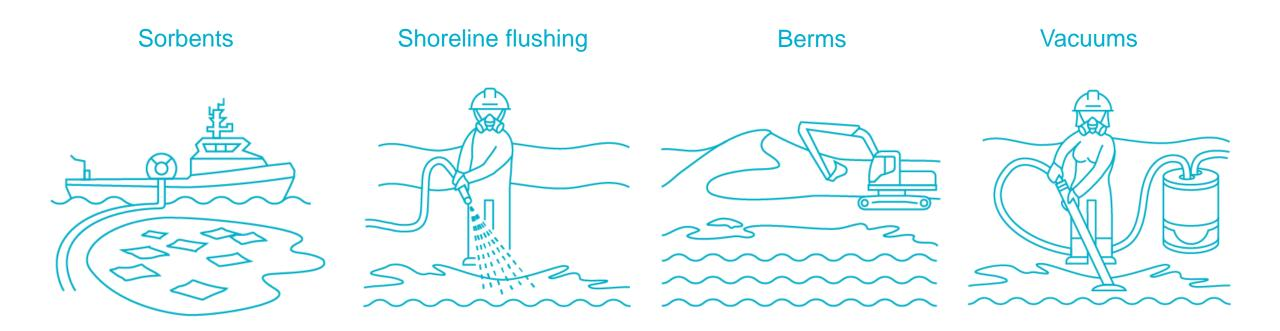
#### In-situ burning





# SHORELINE CLEAN UP

If oil finds its way to the shore, response teams are mobilized for shoreline clean up. Clean-up methods used to recover oil for the shore include:





# STAGE 3: DISPOSAL OF OILY WASTE

The safe disposal of oily waste recovered from the water and shores is the responsibility of the polluter.

The choice of the appropriate disposal method depends on the level of contamination of the recovered oil and factors such as:

Type of oily waste



Storage & transportation capacity



Amount of oil recovered



Availability of storage & disposal facilities



Location of the spill

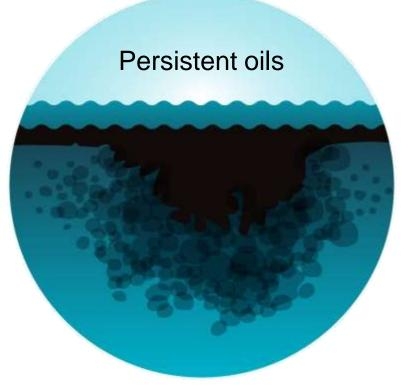


Cost involved





## HOW DO DIFFERENT TYPES OF OIL BEHAVE IN WATER?

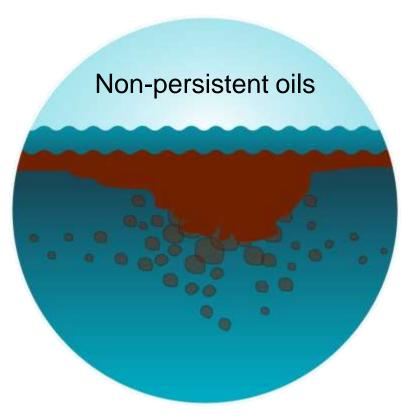


#### Types

- Heavy fuel oil
- Low sulphur marine diesel oil
- Crude oils
- Heavy oils
- Bitumen

#### Common behaviours

- Spread
- Emulsify
- Interact with sediments



#### Types

- Gasoline
- Kerosene
- Diesel
- Liquefied natural gas
- Jet fuels

#### Common behaviours

- Spread
- Evaporate
- Disperse
- Dissolve



## WHO PAYS FOR THE COST OF CLEAN UP?

Under the Marine Liability Act, the polluter is liable to pay for the clean-up costs. The shipowner is the primary source of compensation, covering eligible costs up to a limit.

If the claims submitted exceed the limit of liability of the shipowner, additional compensation may be sought from other industry-funded sources, including:

Canadian

The Ship-source Oil Pollution Fund

The SOPF

International

The 1992 International Oil Pollution Fund

The 1992 Fund

International

The International Oil Pollution Compensation Supplementary Fund

The Supplementary Fund



# INFORMATION



Clear Seas Centre for Responsible Marine Shipping is an independent not-for-profit research centre that supports safe and sustainable marine shipping in Canada.



Reports and findings available at clearseas.org



Join our mailing list <a href="here">here</a>